

#### **Current and Future Developments**

Connecting Michigan for Health 2014

Kanwarpreet (KP) Sethi Senior Software Architect

#### Outline

- Overview of Quality Reporting Process
- Recent Developments in Quality Standards
- Future Work
- Questions



#### Lantana Consulting Group

Lantana Consulting Group (<a href="www.lantanagroup.com">www.lantanagroup.com</a>) provides services and software for healthcare providers, vendors, and regulators who develop and implement standards-based health information exchange.

#### **Our Vision**

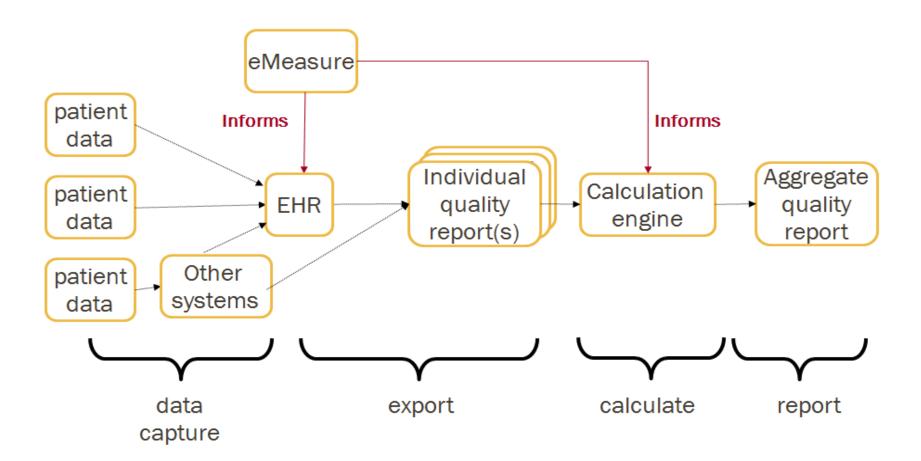
To see health information available across the spectrum of care, supporting safe, effective, affordable healthcare that improves well-being, public health, quality of care, and research.

#### Our Expertise

Developing and implementing US and international healthcare data exchange standards, including HL7 Clinical Document Architecture (CDA), Consolidated CDA (C-CDA), HQMF (Healthcare Quality Measure Format) or "eMeasure", and Quality Reporting Document Architecture (QRDA) standards—all cited as requirements for Stage 2 Meaningful Use (MU2) of electronic health record (EHR) systems in the US.

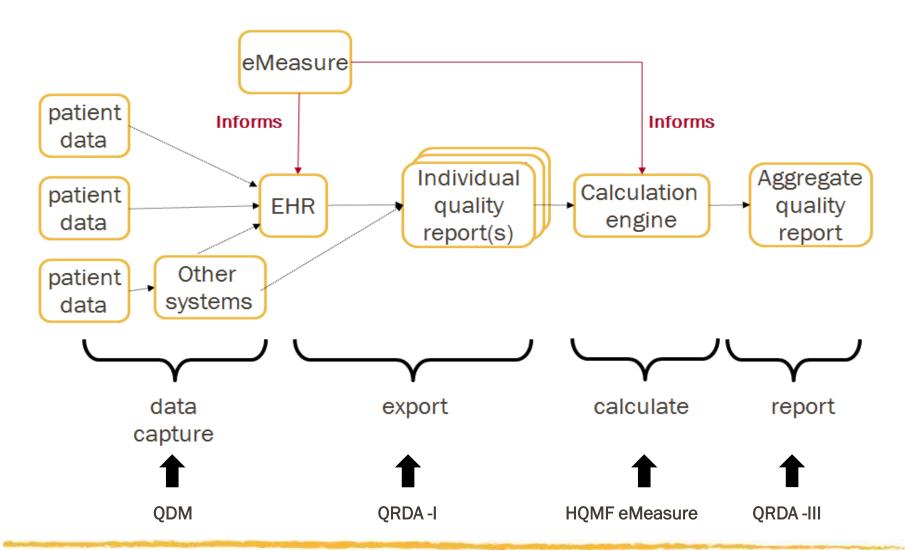


#### **Quality Reporting Process**





#### Quality Reporting Process - Standards











Clinical Quality Improvement **Clinical Decision** Clinical Quality Support Measurement

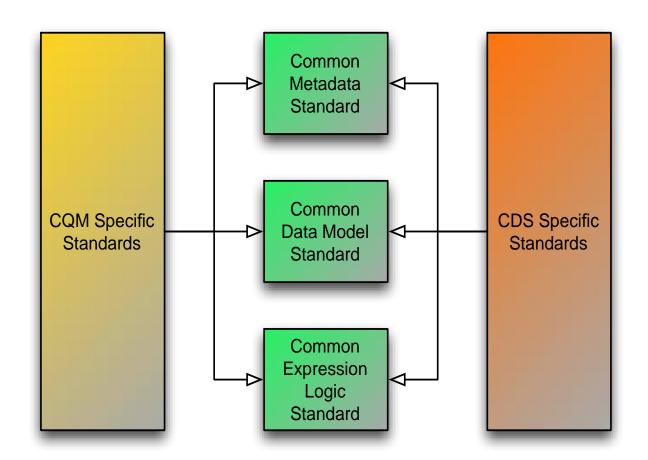


- Clinical Decision Support: 'Live'- Analytics
- Clinical Quality Measurement: Post-Analytics
- Similar challenges, different angles
- Potential for data reuse and expression logic overlap
- Consistency in patient identification, quality measurement, decision interventions



#### Goal: Shared Standards

Clinical Quality Measurement and Clinical Decision Support



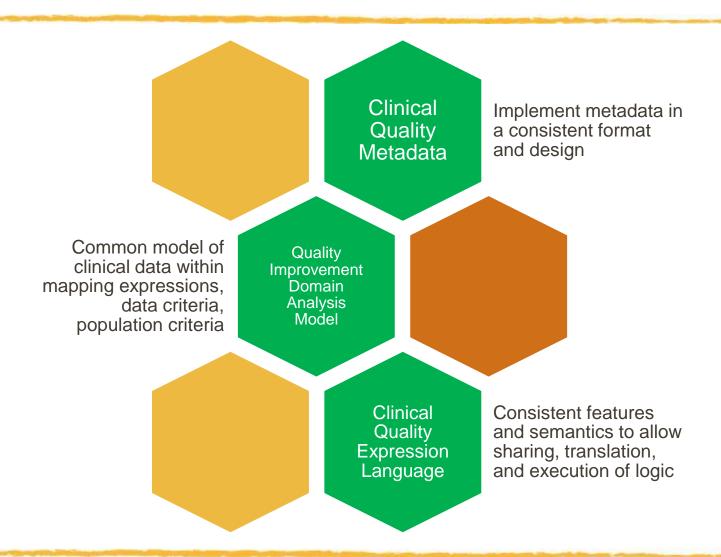


#### Recent Standards Development

- Clinical Quality Common Metadata
  - Conceptual Model in ballot reconciliation at HL7
- Clinical Quality Data Model
  - Domain Analysis Model in ballot reconciliation at HL7
- Clinical Quality Expression Language
  - Functional requirement in ballot reconciliation at HL7
- HQMF R2.1
- HeD (Health eDecisions CDS Standards)



#### Common Models for Quality Improvement





#### Advantages of Harmonization

Quality Improvement Across Settings

Shared logic & criteria for quality improvement

Cross Query CQMs and CDS artifacts

Shared Data Modules for CQM and CDS artifacts Shared Data Requirements b/w CDS and CQM

One Mapping from Source Data for vendors



#### Impacts of Harmonization

- Reduce burden on implementers of CQM and CDS
- Potential for greater reuse across both domains
- Consistent data models, logic criteria, patient identification
- Current standards will need rework
- eMeasures will need to be retooled to use new artifacts



#### Planned Work

- Develop update implementation guides for unified standards
  - E.g. Implementation guides for QRDA and HQMF
- Update Tooling and Implementation for unified standards
  - E.g. Measure Authoring Tool, Bonnie, popHealth
- Retool eMeasures to use unified standards and metadata
- Create Mappings from current data models and standards to common artifacts
- Synthesize on-ramp plan to make adoption easier





# Questions?

Thank You!

Kanwarpreet Sethi

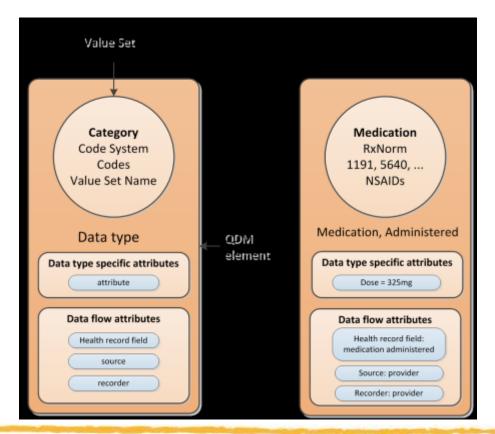
#### Quality Reporting Standards and Specs

- Clinical Document Architecture (CDA)
  - Consolidated CDA
  - Quality Reporting Document Architecture (QRDA)
    - QRDA Category I (QRDA-I)
    - QRDA Category III (QRDA-III)
- Health Quality Measure Format (eMeasure)
- Quality Data Model (QDM)



# **Quality Data Model**

- Serves as the common language for eMeasures
- Bridges the Query (HQMF) and the Response (QRDA-I)





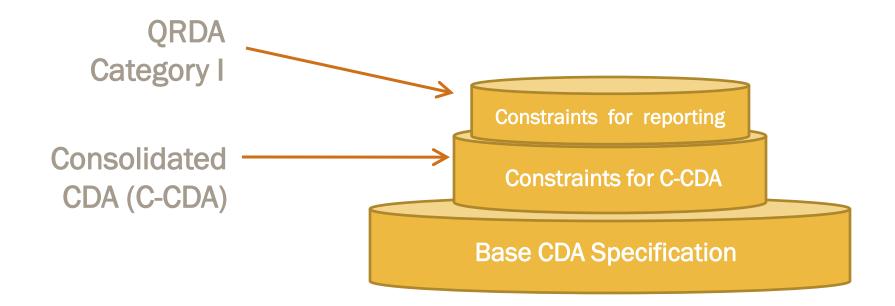
# HQMF (eMeasure)

 HQMF: The first international standard for the formal representation of clinical quality measure metadata, data elements, and logic

```
<QualityMeasureDocument>
   HQMF Header
   HQMF Body
   <section>
     <title>Population criteria</title>
     <text>
     <entry>Initial Patient PopI
     <entry>Denominator/entry>
     <entry>Numerator</entry>
   </section>
   <section>
     <title>Data criteria</title>
     <text>
     <entry>
   </section>
</QualityMeasureDocument>
```

#### QRDA-I: A Kind of Templated CDA

 QRDA is a CDA-based implementation guide (IG) that contains those data elements needed for quality measurement and reporting.





# **QRDA Category III**

- An aggregate quality report that contains calculated summary data for one or more measures for a specified population of patients within a particular health system over a specific period of time.
- Communicates data residing in health information systems that are stripped of all patient identifiers, protecting patients and healthcare providers from the risks of inadvertent leakage of private information.



#### Clinical Quality Common Metadata

- Serve as common metadata between CDS and CQM artifacts
- Built by analyzing metadata in existing specifications
- Implement metadata in a consistent manner and format



#### Clinical Quality Data Model

- A common data model across CQM and CDS artifacts
- Serve as a common model of clinical data within mapping expressions, logical criteria, population criteria, etc.



#### Clinical Quality Expression Language

- Common expression language across CQM and CDS artifacts
- Semantic overlap between expression logic requirements
- Define a consistent set of features and semantics
- Allows sharing, translation, and potentially execution, of expression logic



#### HQMF R2.1

- Updated to "modularize" HQMF R2.0
- Allows use of alternate data model
- Includes "hooks" to allow HQMF to reference an alternate expression language
- Includes metadata for composite measures
- Primarily affects "consumers" of HQMF standard, not Measure Authors. For example: tools like Bonnie and Measure Authoring Tool export



# **HQMF** Version Comparison

	HQMF R1 (Feb 2010)	HQMF R2 (Dec 2014)	HQMF R2.1 (Planned)
Structured metadata	<b>~</b>	<b>✓</b>	<b>✓</b>
Machine processable logic		~	<b>~</b>
Additional measure types (cohort, enhanced ratio)		<b>V</b>	<b>V</b>
Additional measure constructs (stratifiers, named logic subtrees, population and numerator exclusions,)		<b>✓</b>	~
Additional metadata (risk adjustment, episode of care,)		<b>~</b>	<b>~</b>
Modular (use alternate expression language and data model)			<b>✓</b>
Composite measure metadata			<b>~</b>

